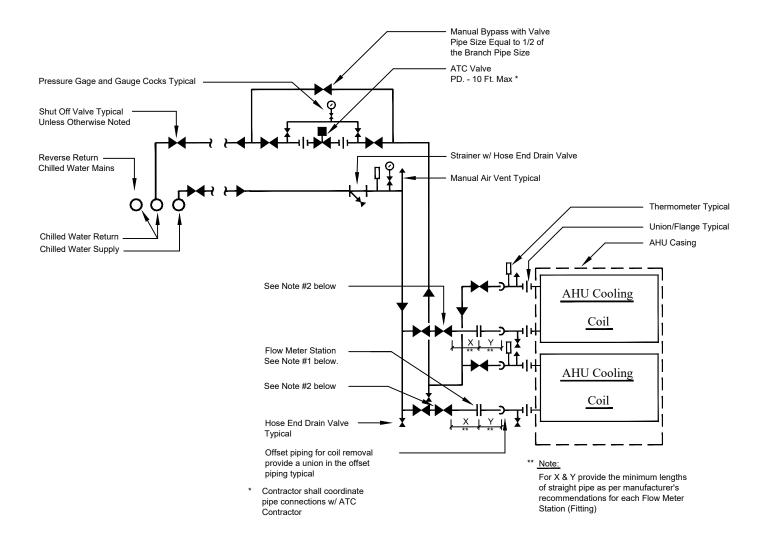


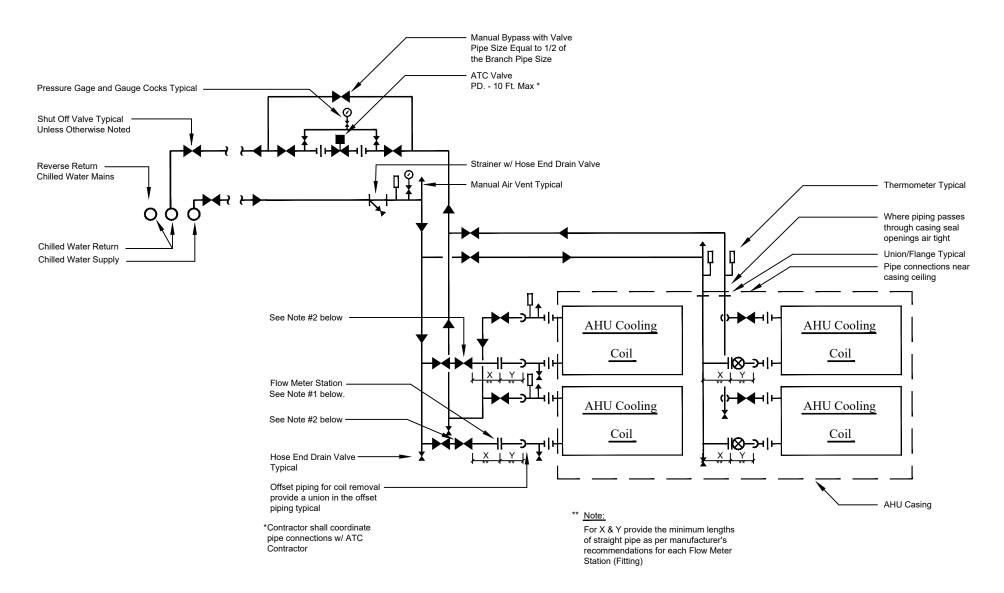
No Scale

- When using Flanged, Welded or Grooved Pipe provide a Flow Meter Station without a Balancing Valve as specified.
- 2. Use Valve as a Balancing Valve with a Memory Stop.
- 3. See Valve and Fitting Installation Detail for Additional Requirements
- When the Strainer Elevation is lower than the Coil the Hose End Drain Valve at the coil can be deleted.



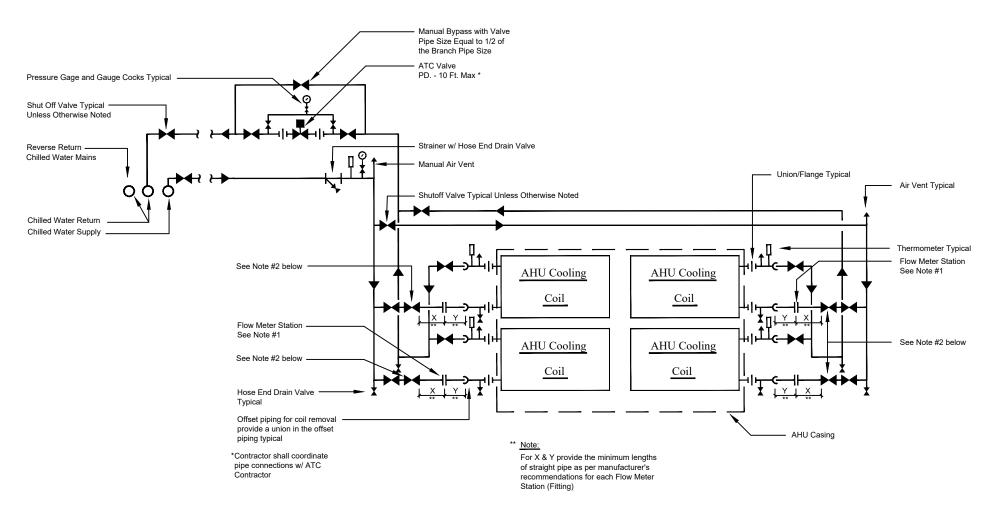
No Scale

- When using Flanged, Welded or Grooved Pipe provide a Flow Meter Station without a Balancing Valve as specified.
- 2. Use Valve as a Balancing Valve with a Memory Stop.
- 3. See Valve and Fitting Installation Detail for Additional Requirements
- 4. When the Strainer Elevation is lower than the Coil the Hose End Drain Valve at the coil can be deleted.



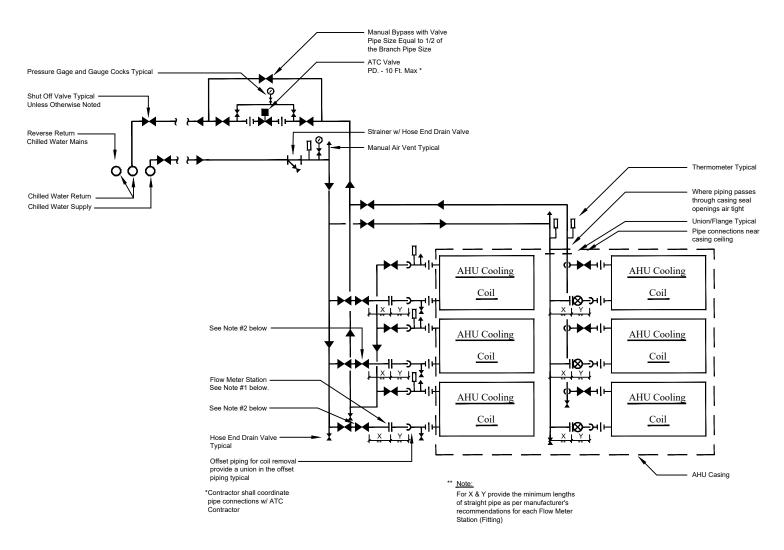
No Scale

- When using Flanged, Welded or Grooved Pipe provide a Flow Meter Station without a Balancing Valve as specified.
- 2. Use Valve as a Balancing Valve with a Memory Stop.
- 3. See Valve and Fitting Installation Detail for Additional Requirements
- 4. When the Strainer Elevation is lower than the Coil the Hose End Drain Valve at the coil can be deleted.



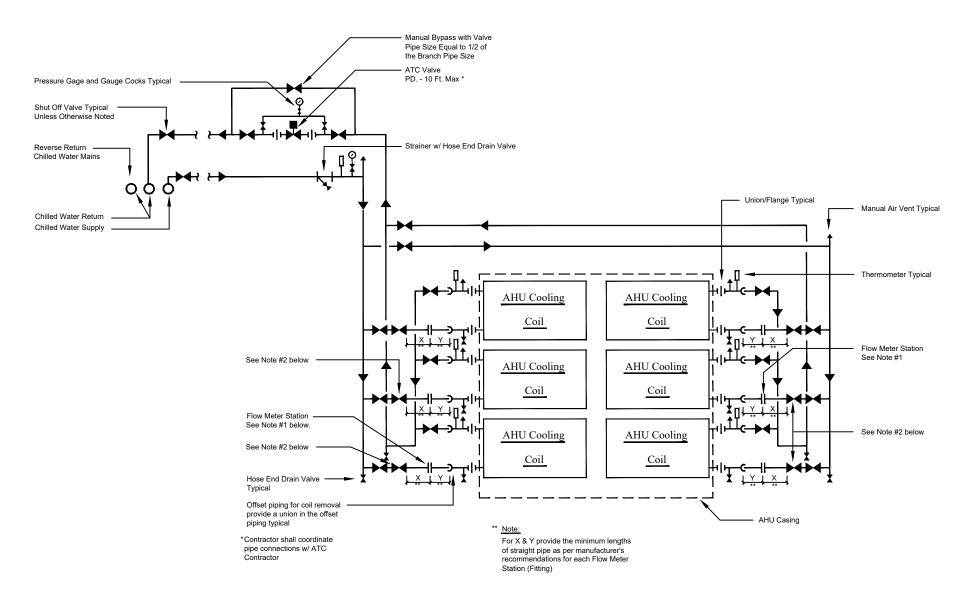
No Scale

- When using Flanged, Welded or Grooved Pipe provide a Flow Meter Station without a Balancing Valve as specified.
- 2. Use Valve as a Balancing Valve with a Memory Stop.
- 3. See Valve and Fitting Installation Detail for Additional Requirements
- 4. When the Strainer Elevation is lower than the Coil the Hose End Drain Valve at the coil can be deleted.



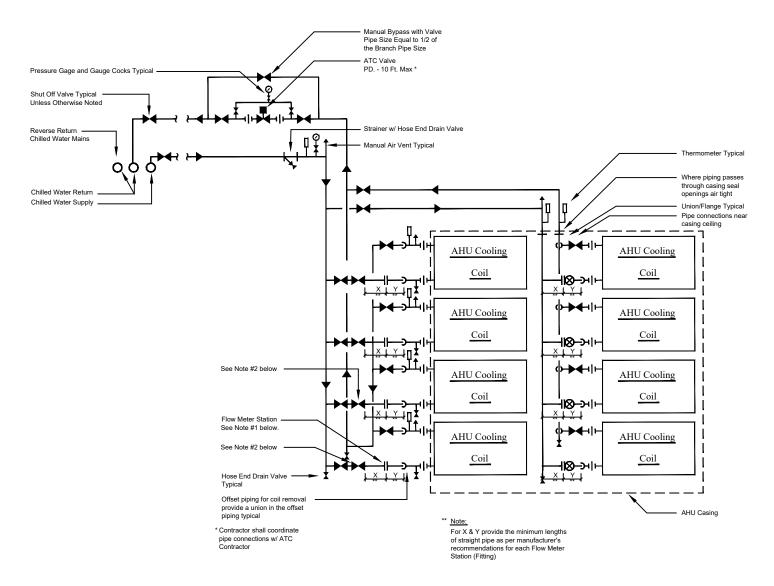
No Scale

- When using Flanged, Welded or Grooved Pipe provide a Flow Meter Station without a Balancing Valve as specified.
- 2. Use Valve as a Balancing Valve with a Memory Stop.
- 3. See Valve and Fitting Installation Detail for Additional Requirements
- 4. When the Strainer Elevation is lower than the Coil the Hose End Drain Valve at the coil can be deleted.



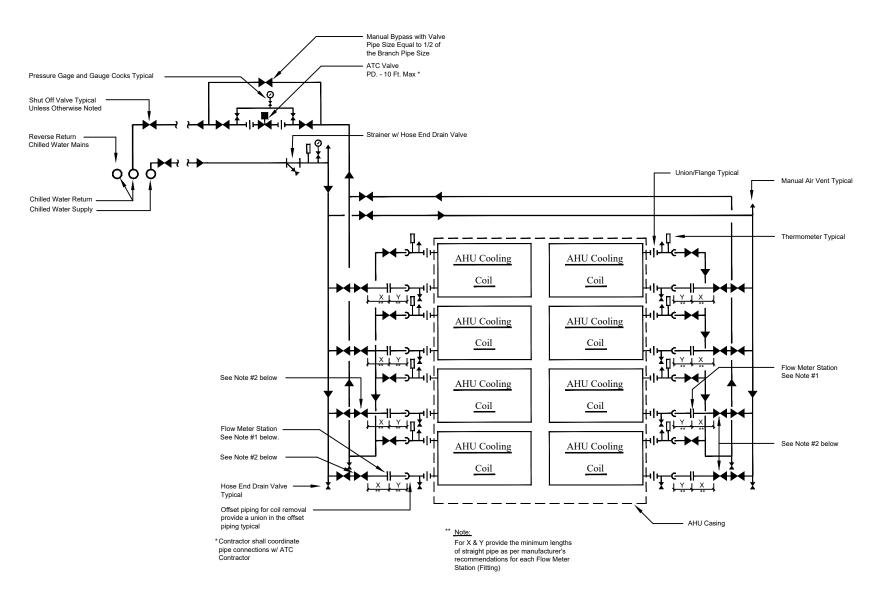
No Scale

- When using Flanged, Welded or Grooved Pipe provide a Flow Meter Station without a Balancing Valve as specified.
- 2. Use Valve as a Balancing Valve with a Memory Stop.
- 3. See Valve and Fitting Installation Detail for Additional Requirements
- 4. When the Strainer Elevation is lower than the Coil the Hose End Drain Valve at the coil can be deleted.



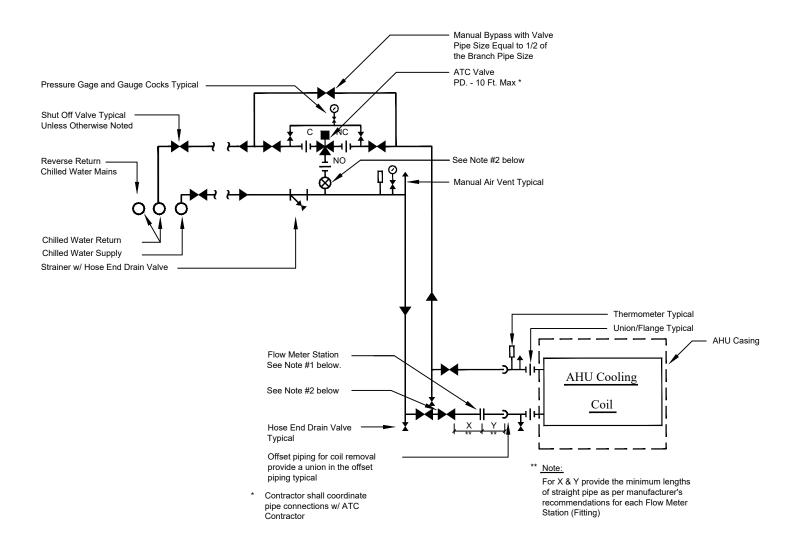
No Scale

- When using Flanged, Welded or Grooved Pipe provide a Flow Meter Station without a Balancing Valve as specified.
- 2. Use Valve as a Balancing Valve with a Memory Stop.
- 3. See Valve and Fitting Installation Detail for Additional Requirements
- 4. When the Strainer Elevation is lower than the Coil the Hose End Drain Valve at the coil can be deleted.



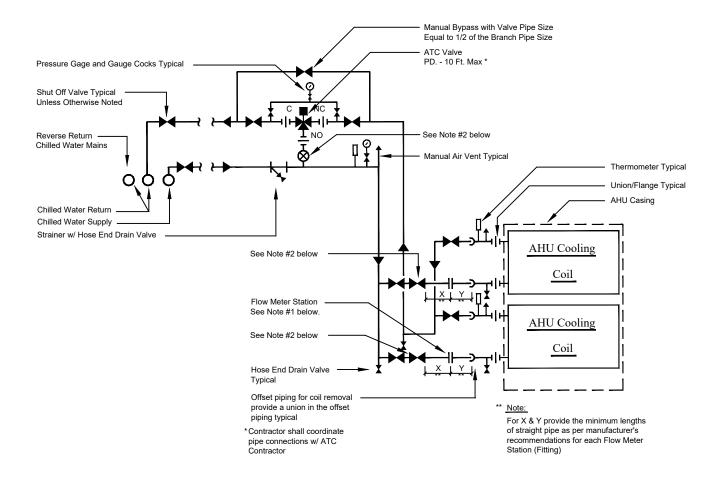
No Scale

- When using Flanged, Welded or Grooved Pipe provide a Flow Meter Station without a Balancing Valve as specified.
- 2. Use Valve as a Balancing Valve with a Memory Stop.
- 3. See Valve and Fitting Installation Detail for Additional Requirements
- When the Strainer Elevation is lower than the Coil the Hose End Drain Valve at the coil can be deleted.



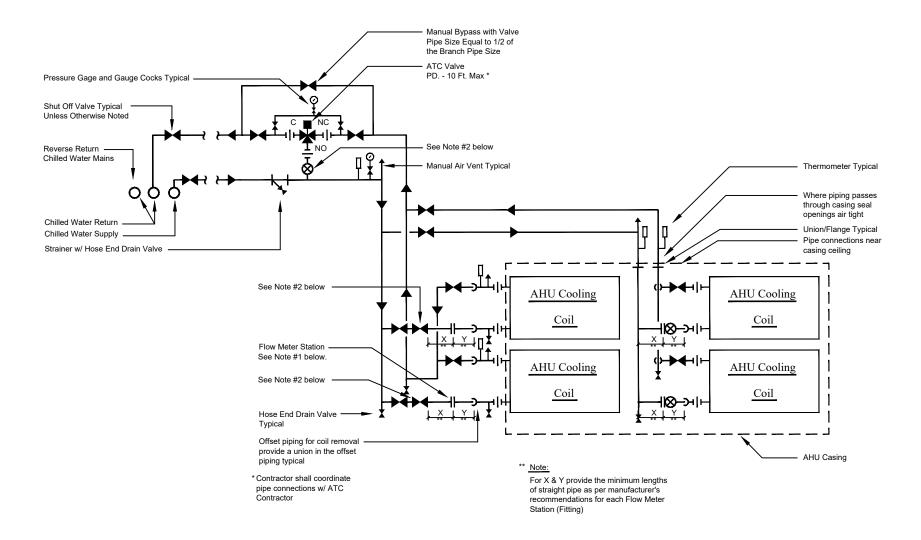
No Scale

- When using Flanged, Welded or Grooved Pipe provide a Flow Meter Station without a Balancing Valve as specified.
- 2. Use Valve as a Balancing Valve with a Memory Stop.
- 3. See Valve and Fitting Installation Detail for Additional Requirements
- 4. When the Strainer Elevation is lower than the Coil the Hose End Drain Valve at the coil can be deleted.



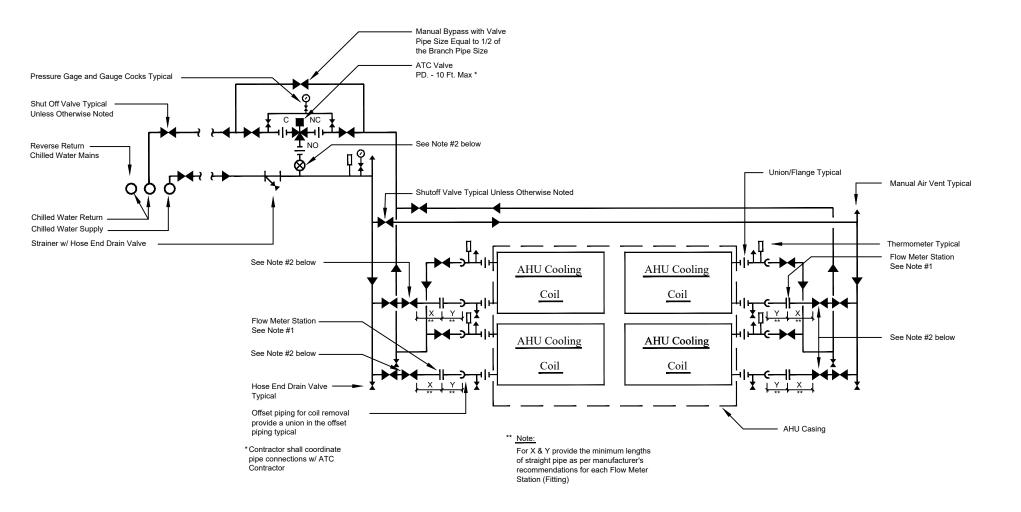
No Scale

- When using Flanged, Welded or Grooved Pipe provide a Flow Meter Station without a Balancing Valve as specified.
- 2. Use Valve as a Balancing Valve with a Memory Stop.
- 3. See Valve and Fitting Installation Detail for Additional Requirements
- 4. When the Strainer Elevation is lower than the Coil the Hose End Drain Valve at the coil can be deleted.



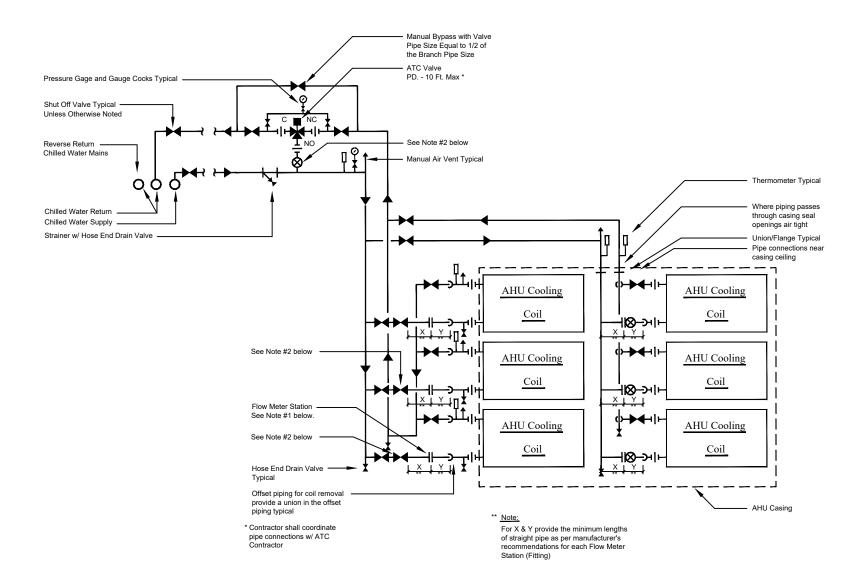
No Scale

- When using Flanged, Welded or Grooved Pipe provide a Flow Meter Station without a Balancing Valve as specified.
- 2. Use Valve as a Balancing Valve with a Memory Stop.
- 3. See Valve and Fitting Installation Detail for Additional Requirements
- 4. When the Strainer Elevation is lower than the Coil the Hose End Drain Valve at the coil can be deleted.



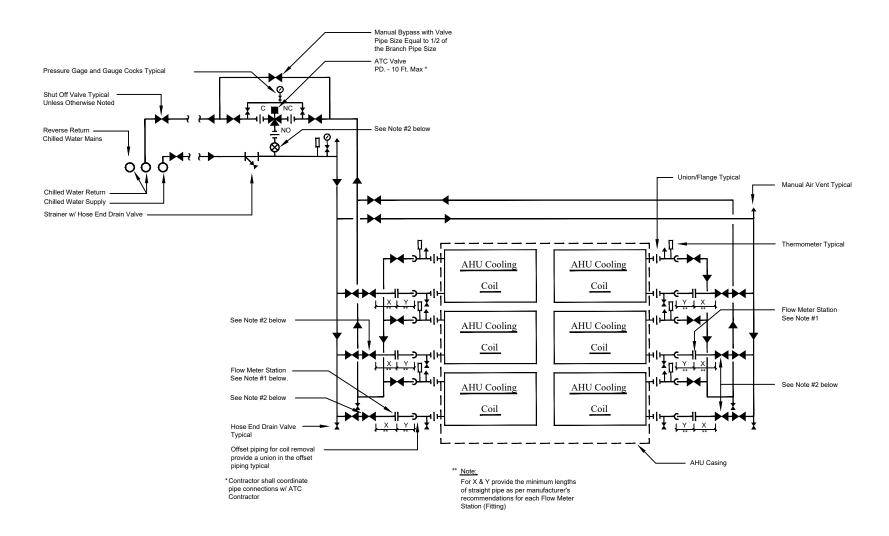
No Scale

- When using Flanged, Welded or Grooved Pipe provide a Flow Meter Station without a Balancing Valve as specified.
- 2. Use Valve as a Balancing Valve with a Memory Stop.
- 3. See Valve and Fitting Installation Detail for Additional Requirements
- 4. When the Strainer Elevation is lower than the Coil the Hose End Drain Valve at the coil can be deleted.



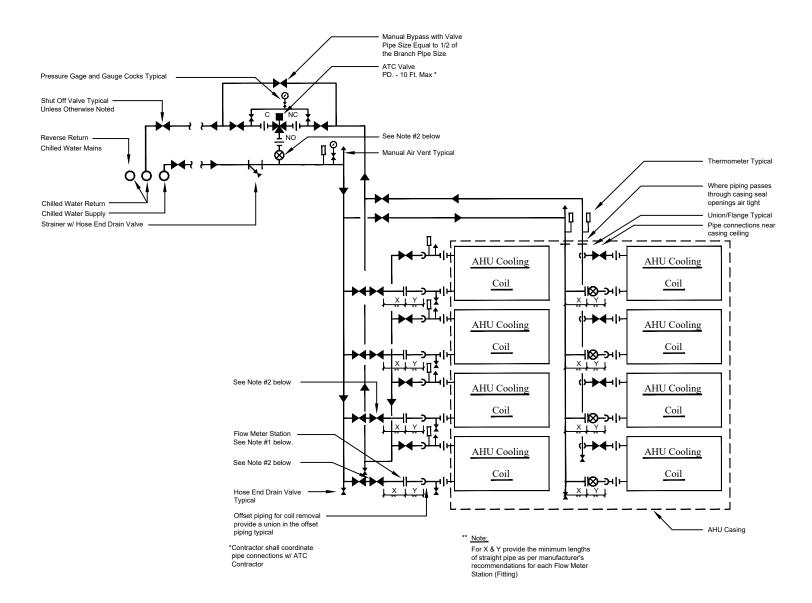
No Scale

- When using Flanged, Welded or Grooved Pipe provide a Flow Meter Station without a Balancing Valve as specified.
- 2. Use Valve as a Balancing Valve with a Memory Stop.
- 3. See Valve and Fitting Installation Detail for Additional Requirements
- 4. When the Strainer Elevation is lower than the Coil the Hose End Drain Valve at the coil can be deleted.



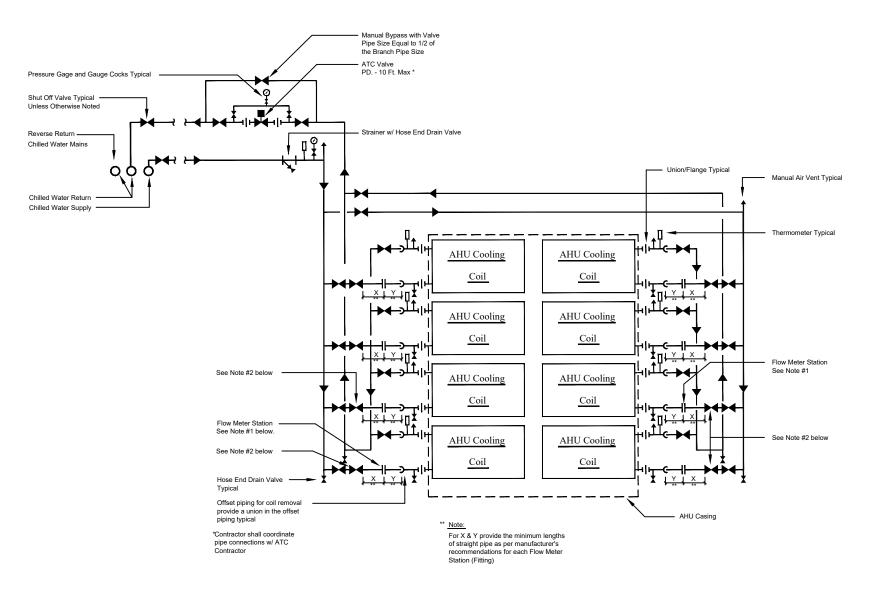
No Scale

- When using Flanged, Welded or Grooved Pipe provide a Flow Meter Station without a Balancing Valve as specified.
- 2. Use Valve as a Balancing Valve with a Memory Stop.
- 3. See Valve and Fitting Installation Detail for Additional Requirements
- When the Strainer Elevation is lower than the Coil the Hose End Drain Valve at the coil can be deleted.



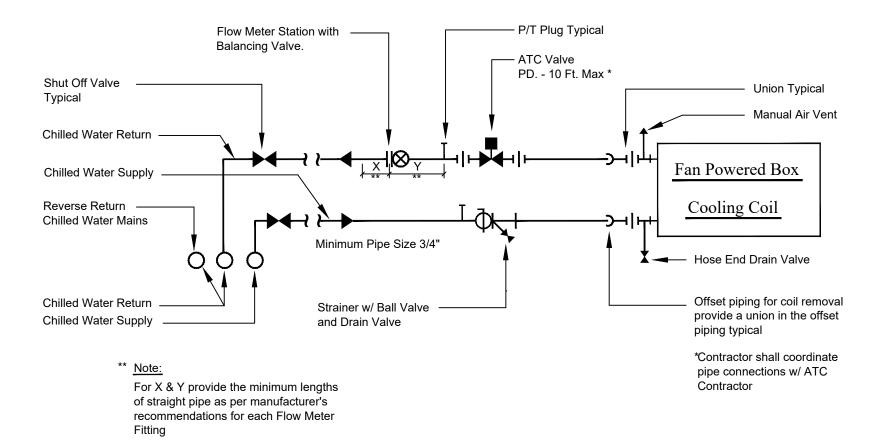
No Scale

- When using Flanged, Welded or Grooved Pipe provide a Flow Meter Station without a Balancing Valve as specified.
- 2. Use Valve as a Balancing Valve with a Memory Stop.
- 3. See Valve and Fitting Installation Detail for Additional Requirements
- When the Strainer Elevation is lower than the Coil the Hose End Drain Valve at the coil can be deleted.



No Scale

- When using Flanged, Welded or Grooved Pipe provide a Flow Meter Station without a Balancing Valve as specified.
- 2. Use Valve as a Balancing Valve with a Memory Stop.
- 3. See Valve and Fitting Installation Detail for Additional Requirements
- 4. When the Strainer Elevation is lower than the Coil the Hose End Drain Valve at the coil can be deleted.



Typical Fan Powered Box Cooling Coil - 2 Way Control Valve

No Scale

- 1. When the Strainer Elevation is lower than the Coil the Hose End Drain Valve at the coil csan be deleted.
- 2. See Valve and Fitting Installation Details for Additional Requirements.
- 3. This detail is typical for Fan Powered Box ReHeat Coil.