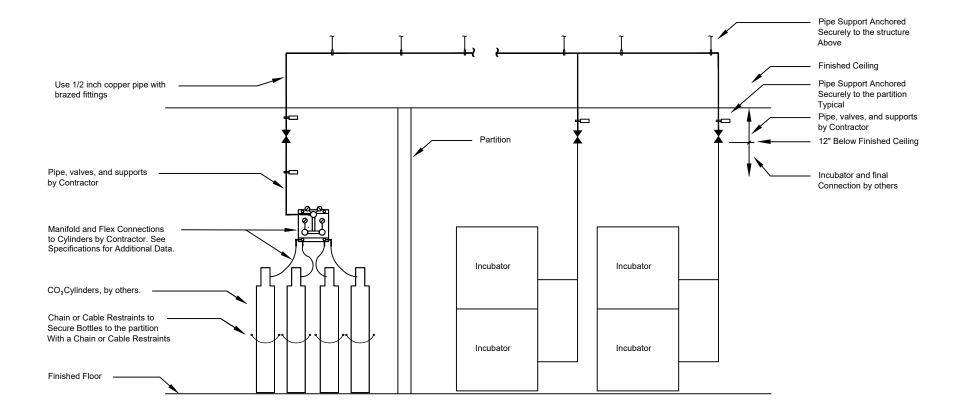


Manual Laboratory CO₂ Manifold Piping Detail - 2 Tanks

No Scale

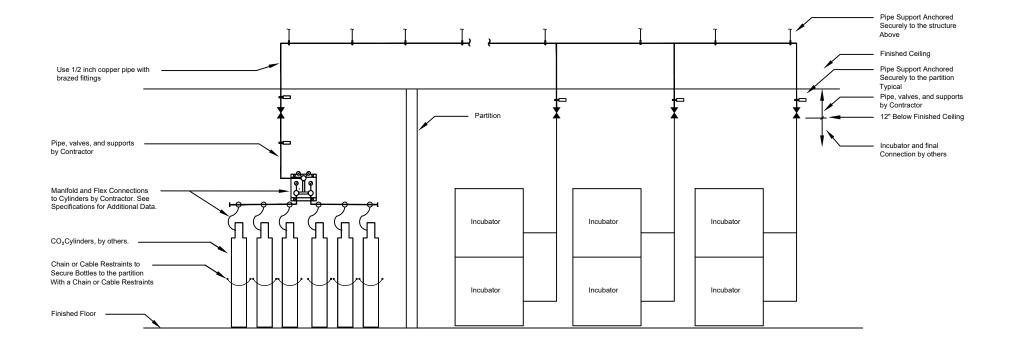
- 1. See Valve and Fitting Installation Detail for Additional Requirements.
- 2. This detail is typical for each room that has two incubators.



Manual Laboratory CO₂ Manifold Piping Detail - 4 Tanks

No Scale

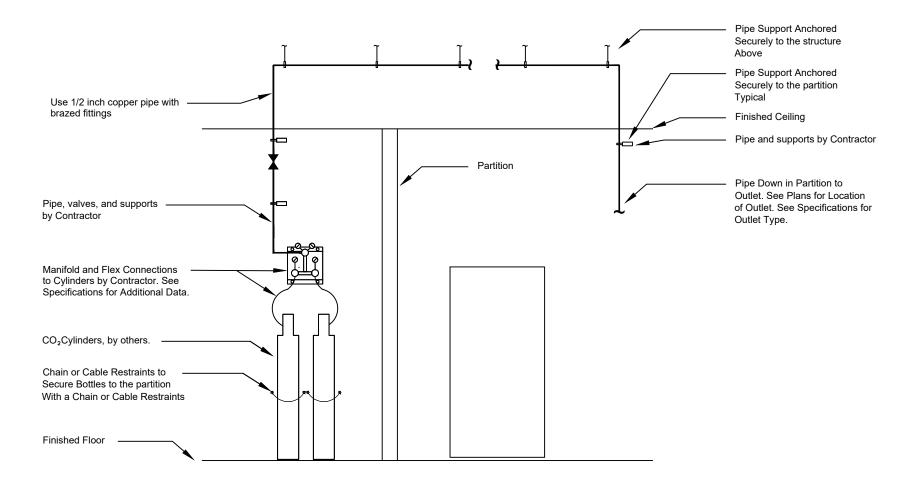
- 1. See Valve and Fitting Installation Detail for Additional Requirements.
- 2. This detail is typical for each room that has two incubators.



Manual Laboratory CO₂ Manifold Piping Detail - 6 Tanks

No Scale

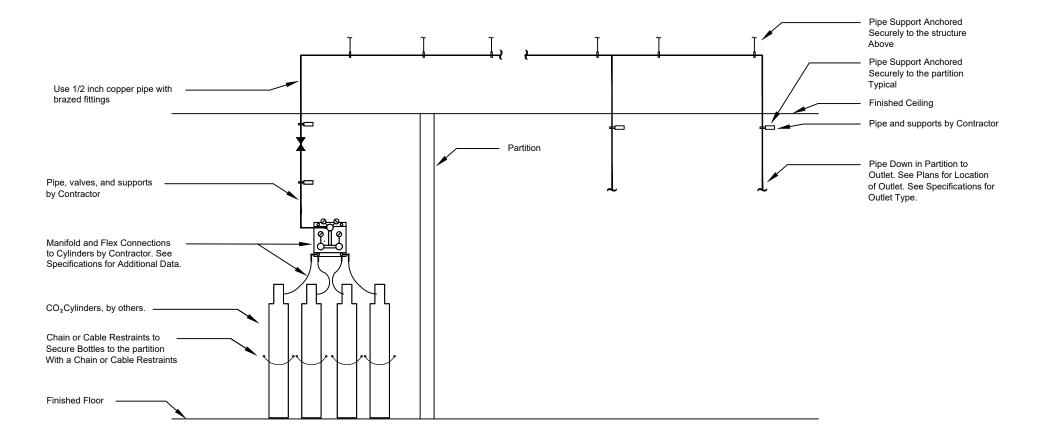
- 1. See Valve and Fitting Installation Detail for Additional Requirements.
- 2. This detail is typical for each room that has two incubators.



Manual Laboratory O₂ / N₂ Manifold Piping Detail - 2 Tanks

No Scale

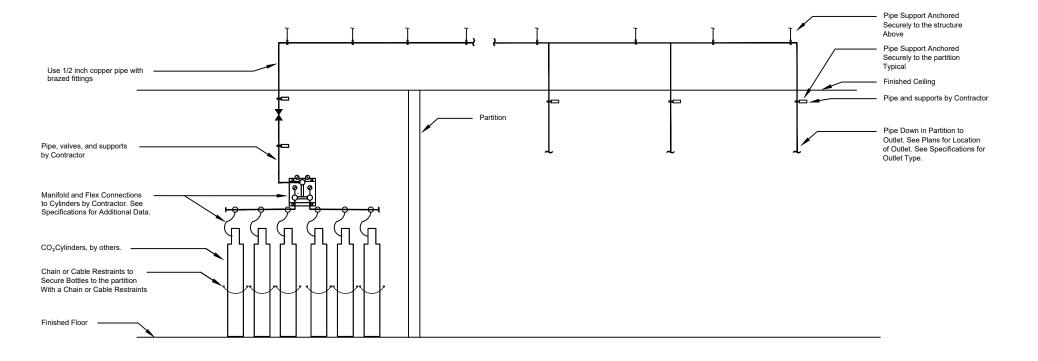
- 1. See Valve and Fitting Installation Detail for Additional Requirements.
- 2. This detail is typical for each room that has two incubators.



Manual Laboratory O₂ / N₂ Manifold Piping Detail - 4 Tanks

No Scale

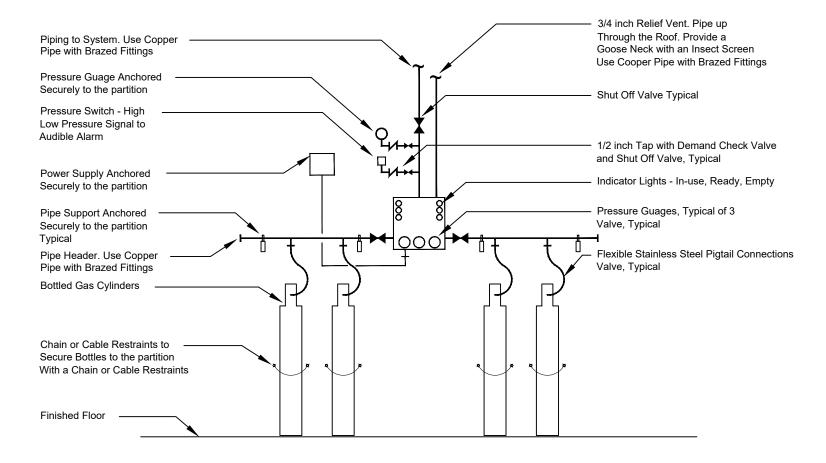
- 1. See Valve and Fitting Installation Detail for Additional Requirements.
- 2. This detail is typical for each room that has two incubators.



Manual Laboratory O₂ / N₂ Manifold Piping Detail - 6 Tanks

No Scale

- 1. See Valve and Fitting Installation Detail for Additional Requirements.
- 2. This detail is typical for each room that has two incubators.



Automatic Bottled Gas Manifold Piping Detail

No Scale

Notes:

1. See Valve and Fitting Installation Detail for Additional Requirements