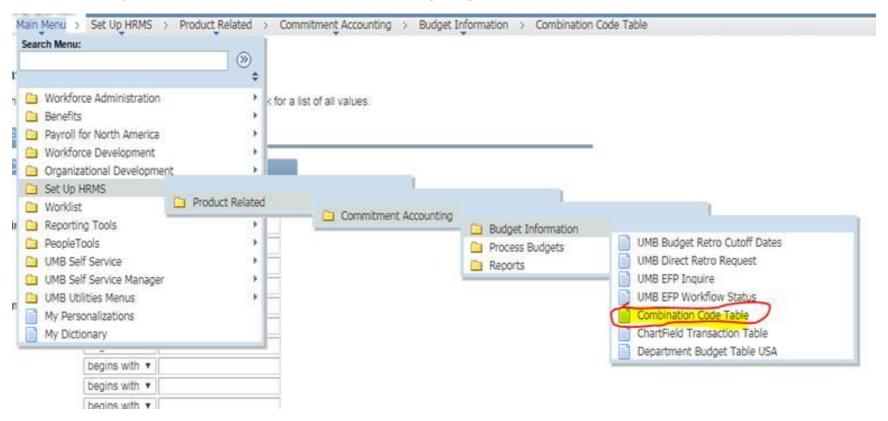
HRMS Changes to Show Sponsored Projects Chartfields

Changes have been made in HRMS to the Combination Code Table, EFP Inquiry and Entry Pages, DR Entry Page, PCD report and the Funding Summary Report.

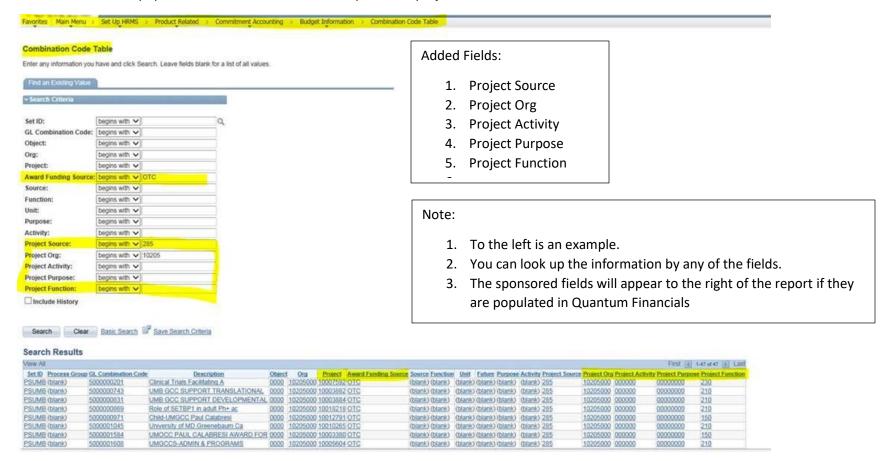
Combination Code Table

The combination code table can be used to see detailed chartstring information for Sponsored Projects. Logon to HRMS and follow these breadcrumbs:

Main Menu>Set Up HRMS>Product Related>Commitment Accounting>Budget Information>Combination Code Table



On combination code search page, new fields have been added to show Project Source, Project Org, Project Activity, Project Purpose and Project Function. These will populate if the combo code is for a sponsored project



Select the hyperlink for the desired GL combination code (HRMS Code). For example - the details below will be returned for 5000000729.

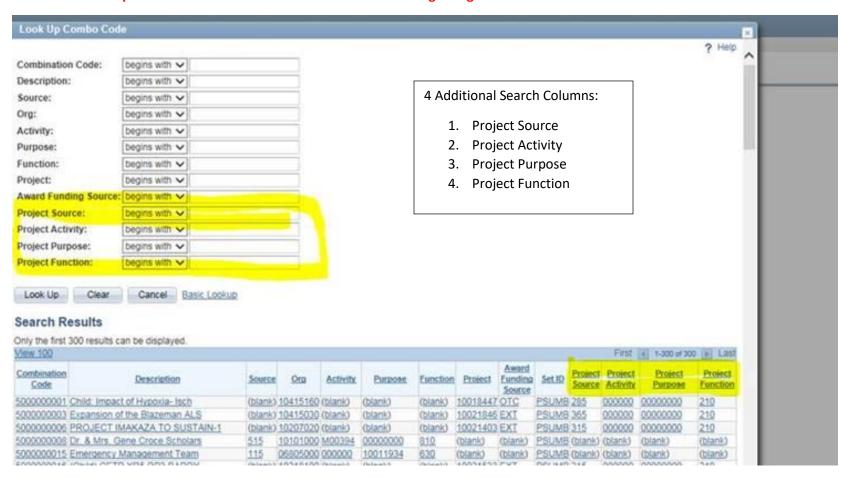
vorites Main Menu > Set Up HRMS >	Product_Related > Commitment_Accounting > Budget Information >	Combination Cod
Set ID: PSUMB		
GL Combination Code: 5000000729		
Combination Code Detail	End Vew At First KI 1 of 1 D Lest	1
Effective Date: 10/03/2019	Status: Active	
Description: ProSAAS-mediated n	europrotect	
Short Desc:	✓ Valid Value	
ChartField Detail	0000	
Object: Source:	0000	
A CONTRACTOR OF THE CONTRACTOR	40004000	
Org:	10301000	
Activity:		
Purpose :		
Function:		
Unit:		
Future:		
Interfund :		
Business Unit PC (Not Used):	SPON	
Project:	10023301	
Task:		
Award Funding Source :	отс	
Transaction Dept ID :		
Project Chartfield Detail		
Project Source	285	
Project Org	10301000	
Project Activity	000000	
Project Purpose	00000000	
Project Function	210	·

Page | 3 Released 11/15/2019_SPAC

EFP entry and DR entry Pages

The search pages for EFP and DR entry pages to have the ability to search/select by 4 additional columns (Project Source, Project Activity, Project Purpose and Project Function).

Main Menu>Set Up HRMS>Product Related>Commitment Accounting>Budget Information

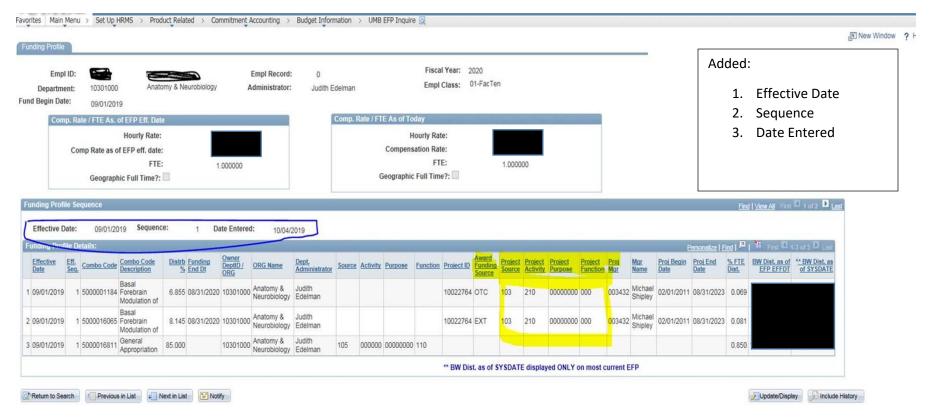


EFP Inquiry Page

Main Menu>Set Up HRMS>Product Related>Commitment Accounting>Budget Information>UMB EFP Inquire

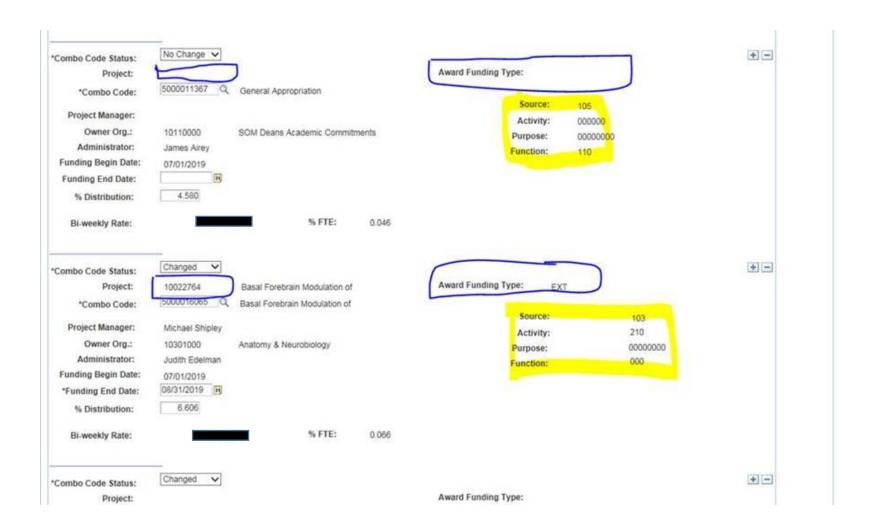
The highlighted information is what will be returned.

- In an effort to minimize the need for personalization, the Effective date, Sequence and Date Entered information have been added to this page and are now displayed for each sequence (above the grid, to the far left)
- If necessary, users can also suppress the Effective Date and the Effective Sequence from the Grid to fit the info in the print screens



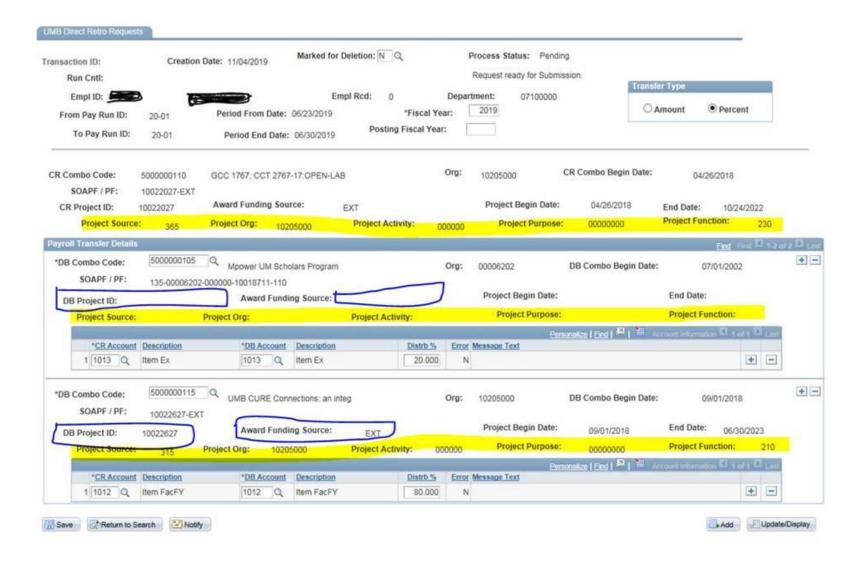
BELOW ARE EXAMPLES OF WHAT YOU WILL SEE IF YOU ON OTHER PAGES BASED ON THE FIELDS THAT HAVE BEEN ADDED. THESE CHANGES ARE H IGHLIGHTED IN YELLOW.

EFP Entry Page



Page | 6 Released 11/15/2019_SPAC

Direct Retro Entry Page

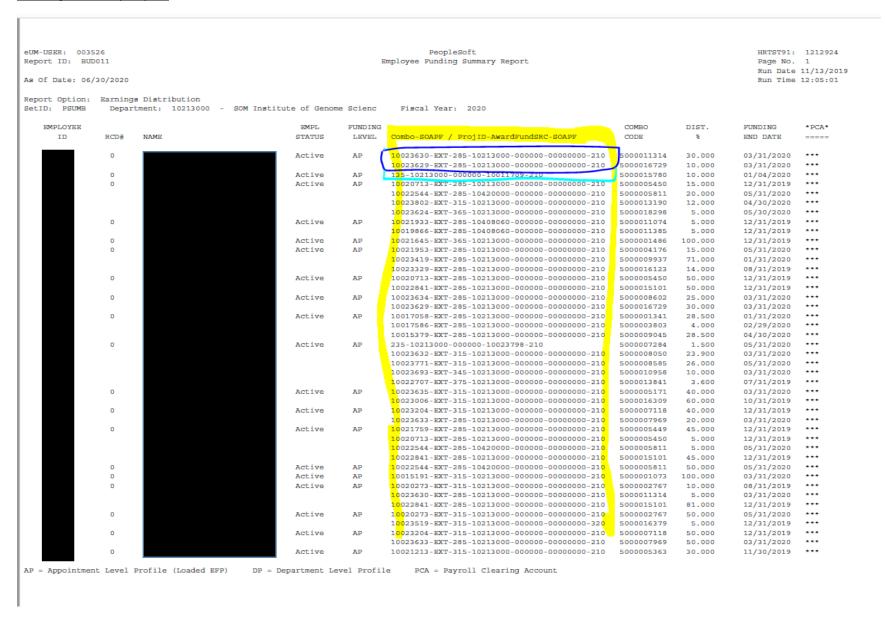


PCD Report

UM-USER: 0035 eport ID: UM			University of Maryland UMB PAYROLL CHARGES DETAIL REPORT FOR EMPLID = 903432							HRTST91:1212911 Page No. 1		
		Por Accounting Periods: 2020-01 TO 2020-12 [Date Range: 01-JUL-2019 TO 30-JUN-2020]							Run Date 11/11/2019 Run Time 16:32:17			
Projid Object	t PayEndDT RunID FY-ActPrd	SALANY	CALCED. Fringe AMT	FICA [2725]		H.SCHG / [2711] /		RETIRMT (ACCT)	UNEMPHT [ACCT]	SRA [ACCT]	R Proj.	
Deptid: 10301	000 EMPLOYEE: -		=									
ProjectID: (mbo code: 5000011367	Source: 105 OFG: 10	110000 Activity:00	0000 Purpo	#e: 00000	000 Functi	ion: 110					
1012	7-06-19 20-01 2020 - 1	318.72	80.63[2790]	0.00	0.00	0.00/	0.00	0.00 []	0.00 []	0.00 []	1030	
	07-20-19 20-02 2020 - 1	774.06	195.02[2790]	0.00	0.00	0.00/	0.00	0.00 []	0.00 []	0.00 []	103	
	08-03-19 20-03 2020 - 1	611.94	154.02[2790]	0.00	0.00	0.00/	0.00	0.00 []	0.00 []	0.00 []	103	
	Account Total:	1,704.72	431.27	0.00	0.00	0.00/	0.00	0.00 []	0.00 []	0.00 []		
	Combo code Total:	1,704.72	431.27	0.00	0.00	0.00/	0.00	0.00	0.00	0.00		
)											
ProjectiD:	ombo code: 5000016811	Source: 105 Org: 10										
1012	07-06-19 20-01 2020 - 1	5,596.35	1,415.07[2790]	0.00	0.00	0.00/	0.00	0.00 []	0.00 []	0.00 []		
	07-20-19 20-02 2020 - 1	13,591.40	3,430.61[2790]	0.00	0.00	0.00/	0.00	0.00 []	0.00 []	0.00 []		
	08-03-19 20-03 2020 - 1	10,745.14	2,718.52[2790]	0.00	0.00	0.00/	0.00	0.00 []	0.00 []	0.00 []		
	08-03-19 20-03 2020 - 2	2,302.84	582,61[2790]	0.00	0.00	0.00/	0.00	0.00 []	0.00 []	0.00 []		
	08-17-19 20-04 2020 - 2	11,514.19	2,913.09[2790]	0.00	0.00	0.00/	0.00	0.00 []	0.00 []	0.00 []		
	08-31-19 20-05 2020 - 2	11,514.19	2,913.09[2790]	0.00	0.00	0.00/	0.00	0.00 []	0.00 []	0.00 []		
	09-14-19 20-06 2020 - 3	11,514.19	2,913.09(2790)	0.00	0.00	0.00/	0.00	0.00 []	0.00 []	0.00 []		
	09-28-19 20-07 2020 - 3			0.00	0.00	0.007	0.00	0.00 []	0.00 []	0.00 f 1		
	Account Total:	78,292.49	19,807.96	0.00	0.00	0.00/	0.00	0.00 []	0.00 []	0.00 []		
	Combo code Total:	78,292.49	19,807.96	0.00	0.00	0.00/	0.00	0.00	0.00	0.00		
	Project Total:	79,997.21	20,239.23	0.00	0.00	0.00/	0.00	0.00	0.00	0.00		
Project ID: 10	022764 combo code, 5000001184	Source: Org: 1030	1000 Activity: Pu	rnose: T	unet ion:							
	unding Source: OTC	Proj-Source: 285 Pr				O Proj-Pur	rpose: 00	0000000 Proj-Pur	oction: 210			
1012	07-06-19 20-01 2020 - 1	584.13	347.78[2790]	0.00	0.00	0.00/	0.00	0.00 []	0.00 []	0.00 []		
	07-20-19 20-02 2020 - 1	1,410.62	350.88[2790]	0.00	0.00	0.00/	0.00	0.00 []	0.00 []	0.00 []		
	08-03-19 20-03 2020 - 1	1,121.55	283.75[2790]	0.00	0.00	0.00/	0.00	0.00 []	0.00 []	0.00 []		
	08-03-19 20-03 2020 - 2	105.71	46.90[2790]	0.00	0.00	0.00/	0.00	0.00 []	0.00 []	0.00 []		
	08-17-19 20-04 2020 - 2	928.59	234.93[2790]	0.00	0.00	0.00/	0.00	0.00 []	0.00 []	0.00 []		
	08-31-19 20-05 2020 - 2	928.59	234.93[2790]	0.00	0.00	0.00/	0.00	0.00 []	0.00 []	0.00 []		
	09-14-19 20-06 2020 - 3	920.59	234.93[2790]	0.00	0.00	0.00/	0.00	0.00 []	0.00 []	0.00 []		
	09-28-19 20-07 2020 - 3	928.59	234.92 [2790]	0.00	0.00	0.00/	0.00	0.00 []	0.00 []	0.00 []		
	Account Total:	7,024.37	1,777.10	0.00	0.00	0.00/	0.00	0.00 []	0.00 []	0.00 []		
	Combo code Total:	7,024.37	1,777.10	0.00	0.00	0.00/	0.00	0.00	0.00	0.00		
	022764 Combo code: 5000016065											
Proj. Award P	unding Source: EXT	Proj-Source: 285 Pr		roj- Activ		0 Proj-Put	rpose: 00		oction: 210			
	07-06-19 20-01 2020 - 1	459.70	116.30(2790)	0.00	0.00	0.00/	0.00	0.00 []	0.00 []	0.00 []		

Page | 8

Funding Summary Report



Page | 9